


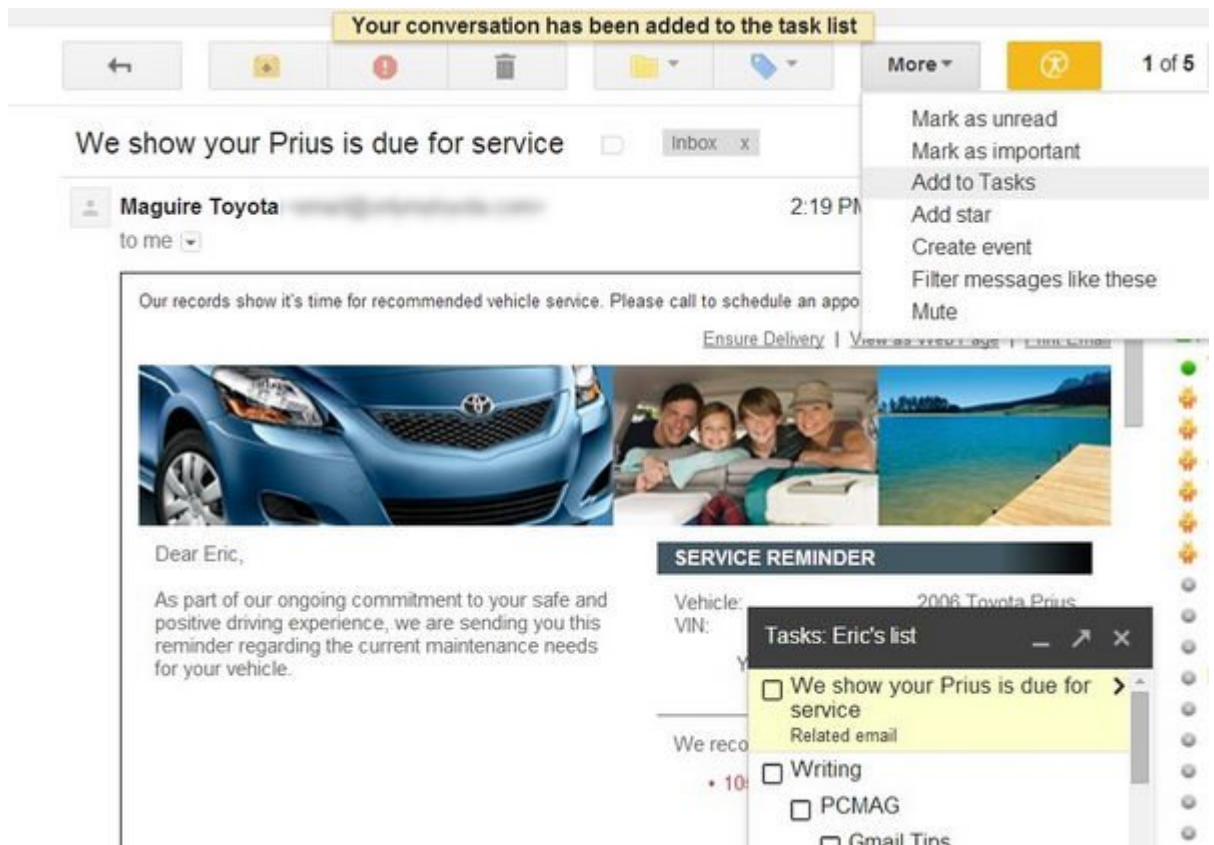
□□□ □□□□ □□□□□ □□□□□□ □ □□□□□□ □□□□ **33**  
(□□□□□□ □□) □□□□□ □□□□□



0000 0000000 000 0000 000000 000000 00000 000 .000 0000000 00 000000 000 000000 000 000000 00 000000  
 00 000000 000 0000000000 00 000000 00 .0000000 0000000 0000000 0000 00 000000 000 000000 00 000 00000000  
 000000 000000 0000 .0000000000 00 00 000000 0000000000 0000 000 00 00 0000 00 000 0000000 000000 000000  
 00000 **Gmail inbox** 000000 0000000000 00 00 00000000000 0000 00 000000 000 000000 0000 00 00 .000 0000000000  
 .0000 0000000 000 00 00 0000000000

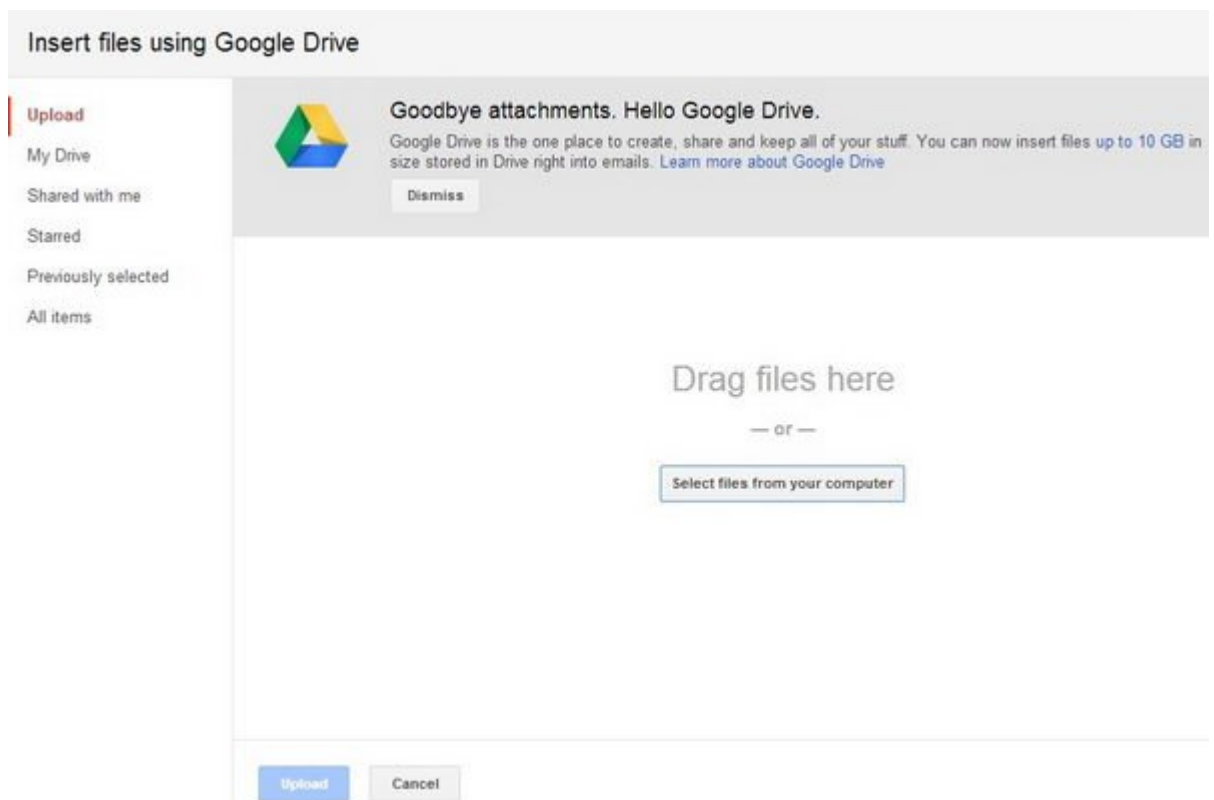
[illegible]

**(○○○○○) Event**   **(○○○) Task**   ○○○○○○ ○○○○○○ .23



이 (이메일 본문 내용) Google Tasks 앱에 이 이메일 내용을 기반으로 생성된 작업을 추가할 수 있습니다. 이 작업을 추가하려면 이메일 본문 내용에서 'Add to Tasks' 버튼을 클릭하거나 'More' 메뉴에서 'Add to Tasks' 또는 'Create Event'를 선택할 수 있습니다.

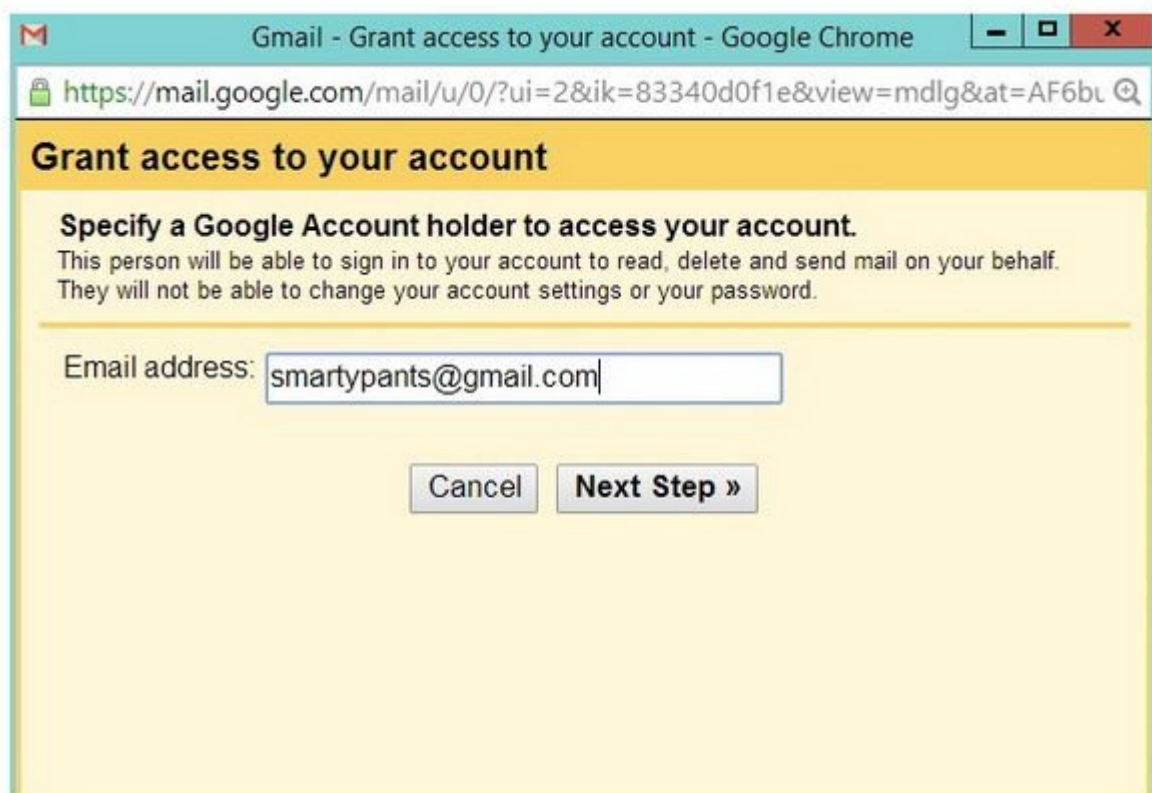
24. 이메일 본문 내용



00 000000 000000 000000 00 0000 0000 000000 000000 .0000 0000 00000000 00 00000 000000 00 0000 00000000  
 00000000 00 0000000000 00 0000 00 00000 0000000000 00000 00 00000000 .00000 000000 000000 00000 00 0000000000 0000  
 000000 00000 00000 000000 00000 00000 00000 00000 00000 00000 00000 00000000 (00000000 000000) I have attached 0000  
 0000 0 000000 00000000 00000 00 00000000 0 00 00 00 00000000 0000000000 0000 .000000 00000000 0000 00 00000000 00  
 000000 000000 000000 0000 000000 00000 00 00 00000 00000 0000 00000000 00000000 00000 0000 00 00000000) 00000  
 .(000000000000

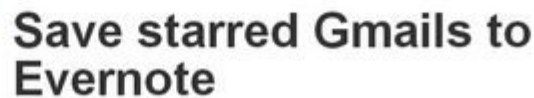
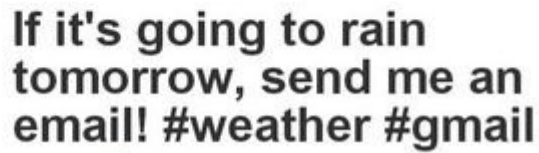
25 000000000 00000 00000 0000 00000 00000 00 000000 00 00000 00000000 00000000 000000 00000 0000000000 00 0000  
 00 00000 00000 00000) Insert Files Using Drive 0000000 0000 .00000000 00 00000 00 00 000000 000000000000  
 000000 000000 0 00000000 00 00000 0000000000 00 00000 00000 000000 000000 000000 00000 00 (0000000 00 0000000000  
 0000000000 00000000 .00000 00000000000 0000 0 0000000 0000000 00 00000000000 00 00 00000000 00000000000 00000000  
 .0000000 0000 0000 00 EXE 0000000000 0000 00000000 00000 0000 00 0000000000

## 000000000 00 00000 00000 .25



00000 000000 00000 .00000 000000 000000 0000000000 00000000 00000 0000 00 00000 000000 0000 00 0000000000 0000  
 00000000) Grant Access to your Account 0000 00 0000 00 0 Settings> Accounts and Import 00 00000000  
 0000 00000 .00000 0000000 00000/0000000 00000000 00000 00 00000 0000 0000 00 .0000000 (00000000 00000 00 00000000  
 .00000 0000000 gmail.com 00 00 00 0000000

## IFTTT 000000 .26



□□□□ □□□□□□□□ □□□ .27



Gmail full? Find big emails to get your space back!

Enter your Gmail or Google Apps email address

Find Big Mail



Security is important to us. We only see the size of your emails, not their contents, and we **never** see your password.

Who else is using Find Big Mail?

GAWKER

GROUPON

engadget

HUFFINGTON POST

longtail  
VIDEO

twitter

Genentech  
A Member of the Roche Group

BuzzFeed

Find Big Mail is a free tool that helps you find large emails in your Gmail or Google Apps inbox. It scans your inbox for emails that are larger than 10MB and lists them for you. You can then click on the email to view its details, including the sender, subject, and size. This tool is useful for anyone who wants to free up space in their email inbox. It is easy to use and does not require any special knowledge or skills. You can find out more about Find Big Mail by visiting our website at [findbigmail.com](#).

Find Big Mail is a free tool that helps you find large emails in your Gmail or Google Apps inbox. It scans your inbox for emails that are larger than 10MB and lists them for you. You can then click on the email to view its details, including the sender, subject, and size. This tool is useful for anyone who wants to free up space in their email inbox. It is easy to use and does not require any special knowledge or skills. You can find out more about Find Big Mail by visiting our website at [findbigmail.com](#).

Find Big Mail is a free tool that helps you find large emails in your Gmail or Google Apps inbox. It scans your inbox for emails that are larger than 10MB and lists them for you. You can then click on the email to view its details, including the sender, subject, and size. This tool is useful for anyone who wants to free up space in their email inbox. It is easy to use and does not require any special knowledge or skills. You can find out more about Find Big Mail by visiting our website at [findbigmail.com](#).

[Refresh](#)[Refresh](#)

<https://www.shabakeh-mag.com/information-feature/1579>: □□□□ □□□□